

Assembly Select Committee on Health Delivery Systems and Universal Coverage

Safety Net Programs, Populations, and Providers

October 23, 2017 Elia V. Gallardo, Esq. Director of Policy Research



Safety-Net in California

This presentation will focus on:

- Health disparities experienced by safety-net populations
- Safety-Net providers dedicated to caring for these populations
- Safety-Net programs, especially those serving the remaining uninsured



Safety-Net Definitions

Safety-Net Population

- Uninsured and enrolled in a public program
- Under 300 percent of the federal poverty level (FPL)

Safety-Net Providers and Programs

- Disproportionately serve safety-net populations
- Provide services regardless of ability to pay or immigration status

Health Disparities

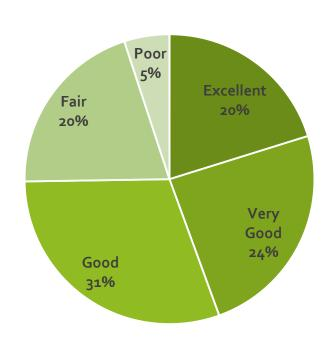
Differences that cause a variation in the rate of disease occurrence between socioeconomic and/or geographically defined population groups



Population over 300% FPL

Disparities in Self-Reported Health Status

Californians <300% FPL compared to those over 300% FPL



Safety-Net Population

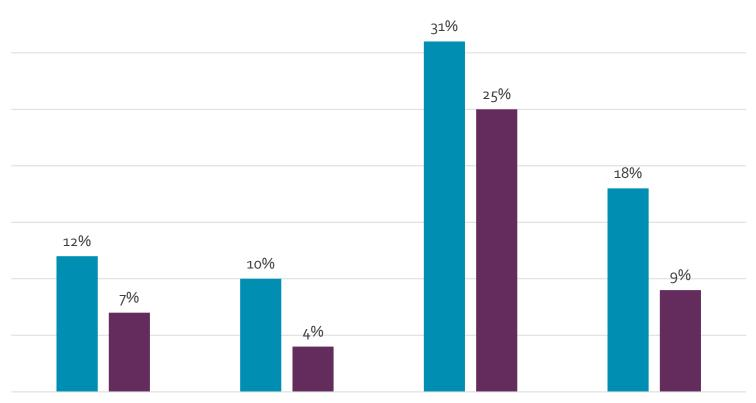




Disparities in Health Status

Californians <300% FPL compared to those over 300% FPL

- Safety-Net Population
- Population Over 300% FPL

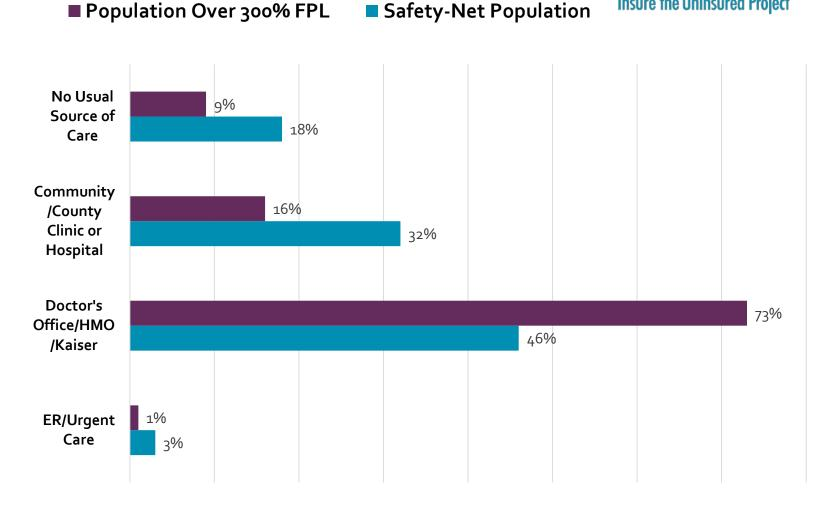


Diagnosed w/ Diabetes Never Had A Mammogram Asthma Episode Last 12 No Usual Source of Care Months



Usual Source of Care

Californians <300% FPL compared to those over 300% FPL



Safety-Net Providers

Community/County Clinics and Health Centers (CCHCs)

CCHCs serve 1 out of 7 Californians

2013	CCHCs	2015
1,136	Sites	1,276
17.8 million	Encounters	20 million
5.7 million	Consumers/Patients	6.3 million
77%	Patients <200% FPL	74%
41%	Percent Uninsured	25.4%
38%	Percent Medi-Cal	56%
53%	Medi-Cal Revenue as a % of Total Net Revenue	66%

Source: Insure the Uninsured Project analysis of 2013 and 2015 Primary Care and Specialty Clinics Annual Utilization Data, Office of Statewide Planning and Development (OSHPD) www.oshpd.gov

Safety-Net Providers



California Public Hospitals and Health Systems (PHs)

21 public hospitals – 16 county-owned and operated systems and five University of California medical centers account for 6% of CA hospitals

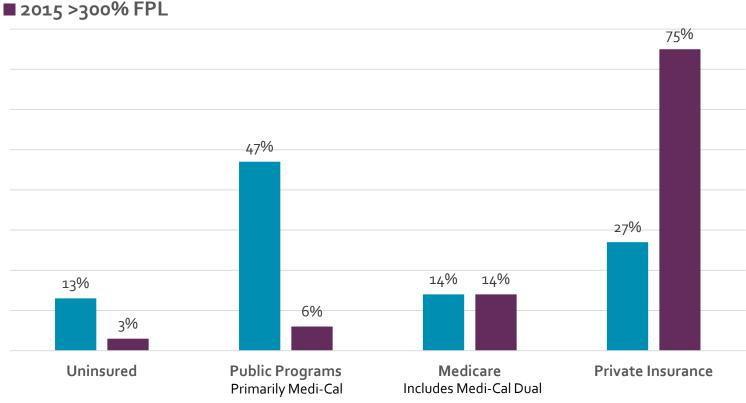
- Serve more than 2.9 million patients annually and provide 10.5 million outpatient visits at more than 200 clinic facilities
- Provide 35% of all hospital care to Medi-Cal beneficiaries
- Provide 34% of all hospital care to the remaining uninsured
- Located in 15 counties where 80% of the state's population reside
 - (Private hospitals are the Safety-Net in many communities, especially rural and remote areas)

Insure the Uninsured Project

Coverage Programs for Safety-Net Populations

Insurance Status for Californians <300% FPL compared to those over 300% FPL

California, 2015



■ 2015 Safety-Net Population

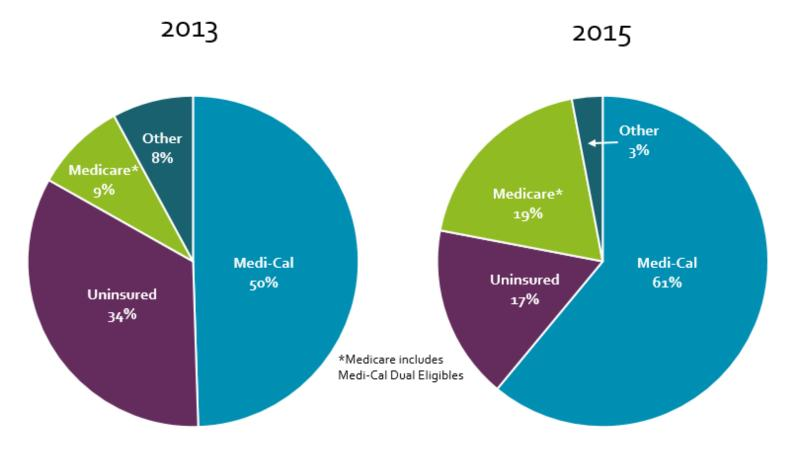


Public Program Enrollment

Pre- and Post-ACA

Data Limited to Safety-Net Population <300% FPL that are not covered by Private Insurance

California, 2013 and 2015



Source: Insure the Uninsured Project; California Health Care Foundation, January 2016 and California Health Interview Survey, 2015, UCLA Center for Health Policy Research



Safety Net Programs

Medi-Cal

- Full Scope
- Restricted (emergency, pregnancy-related services)

Covered California – State Exchange

Tax credits and cost sharing reduction subsidies <400% FPL

Programs for Remaining Uninsured

- County Medically Indigent Adult Programs
- Federal Health Center 330 Grant Programs
- Medicaid Disproportionate Share Hospital payments and Global Payment Program
- State-only Programs:
 - Breast and Cervical Cancer Screening Program
 - Family Planning, Access, Care and Treatment Program
 - ➢ GHPP
 - Others



Programs for Remaining Uninsured

County Medically Indigent Adult Programs

CA Welfare and Institutions Section Code 17000 Obligation

"Every county and every city and county shall relieve and support all incompetent, poor, indigent persons, and those incapacitated by age, disease, or accident, lawfully resident therein, when such persons are not supported and relieved by their relatives or friends, by their own means, or by state hospitals or other state or private institutions." (Enacted in 1933)

Counties determine eligibility, benefits and services to meet the Section 17000 obligation (consistent with case law over decades)

ITUP 2017 Chart: County Medically Indigent Care Programs

- ACA has reduced use of county programs; some counties have adjusted eligibility as a result and increased income eligibility
- Eligibility between o-500% of the federal poverty level
- Most counties impose share of cost (copayments, etc.) on a sliding scale
- County Medical Services Program (35) mostly smaller/ rural counties and 17 other counties provide some level of health services to undocumented residents



Programs for Remaining Uninsured

Federal Health Center 330 Grant Programs

Federal 330 Grant Program for Underserved Populations

- Grants to heath centers to defray the cost of uncompensated care
- Some 330 funds target special populations
 - Migrant and seasonal farmworkers
 - Healthcare for the Homeless Program
 - Residents of Public Housing

800 Federally Qualified Health Center sites in California

- \$430 million in 330 grant funds
- Current federal funding cliff is threatening 70% or \$300 million



Existing Programs for Remaining Uninsured

Disproportionate
Share Hospital (DSH)
payments and Global
Payment Program
(GPP)

Federal Medicaid DSH Payments

- Hospitals with large Medicaid and low-income uninsured patients receive supplemental federal payments
- DSH allotment to hospitals in FY 2016 was 12 billion nationwide
 - 1.2 billion in California
- ACA phases down DSH allotments

GPP

- Component of California Medicaid Section 1115 Waiver (Medi-Cal 2020) which restructures federal funds, incl. DSH
- Financial incentives for PHs to support the provision of uninsured services that are more cost-effective in primary and preventive settings
- Reimburses PHs for previously uncompensated "nontraditional" services that have demonstrated value



Health Care Safety-Net in California

Safety-Net Programs and Providers continue to be a critical component of the health care delivery system in California

- Safety-Net providers are disproportionately the providers of care to those under 300%
 FPL, including the remaining uninsured
- Safety-Net programs ensure stability for safety-net providers to maintain their mission to serve everyone that reach their doors
- Without the safety-net as a usual source of care for the populations they serve, health disparities would worsen



QUESTIONS?